
master of management studies: foundations of business

ALUMNI CAREER SURVEY



B

2023



A web-based survey was sent to all Master of Management Studies: Foundations of Business (MMS: FOB) program alumni who had graduated between 2010-2022 to solicit their feedback on how the program has affected their career prospects and earning potential.

Of the 1,532 MMS alumni who received the survey, 322 participated representing a 21% response rate.

where are they now? and what are they doing?

TOP 5 COUNTRIES MMS GRADS ARE WORKING IN

MMS: Foundations of Business graduates are primarily working in the United States or China, with fewer working in other locations across multiple continents.

80.3% united states

6.6% china

3.9%

1.3% switzerland

0.9[%]

TOP 5 CITIES
MMS: FOB GRADS
ARE WORKING IN

New York metro and San Francisco metro have the greatest concentration of MMS alumni. The remainder of the top five cities are located on the East or West Coasts of the United States.

20.9% new york metro

7.8% san francisco metro

4.8% boston metro

4.3% los angeles metro

4.3% dc metro

66

(The program) was a very good experience for building my confidence/business knowledge post-graduation. The Fuqua network in Charlotte is very strong.

ANALYST CLASS OF 2022

INDUSTRIES & FUNCTIONS

Financial Services, Technology, and Consulting account for 60% of the industries that employ MMS alumni. Non-profit/Education industries employ 6.3% of alumni and 5.5% are employed in Retail/Wholesale.

MMS jobs are also concentrated in four functions. Nearly one-quarter of alumni work in Finance, followed by other functions, including Strategy at 13.9%, Consulting at 11%, and Marketing at 8%.









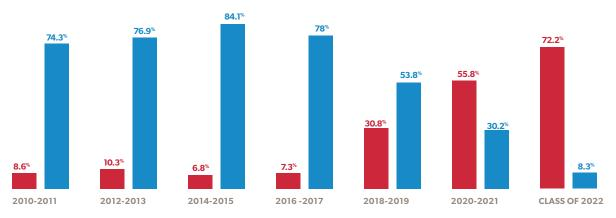


making moves

Ninety percent of MMS graduates from the class of 2022 had a job prior to, or within three months of, graduation. Although roughly 72% of alumni from the class of 2022 are still employed full-time at the same company they joined immediately following program, it is likely they will continue the same trend as alumni from previous years and seek employment at a different company than the one they joined post-program. The data show (p. 4-5) that as alumni make the transition from their first company to their current one, they are also likely to earn higher titles and better compensation.

CURRENT COMPANY THE SAME AS FIRST COMPANY AFTER FUQUA

DIFFERENT COMPANY THAN THE FIRST COMPANY AFTER FUQUA

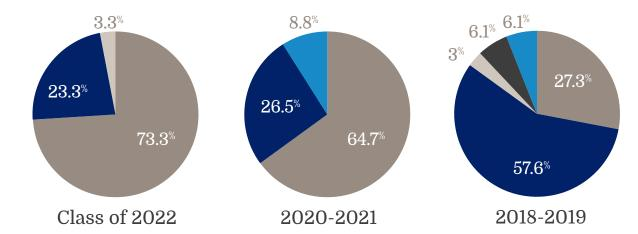


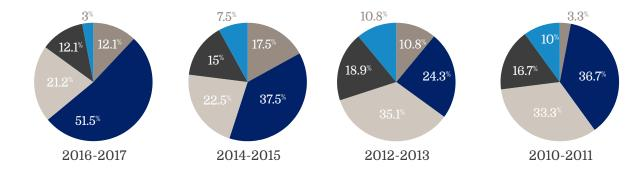
FUQUA.DUKE.EDU

career progression post-fuqua

CAREER PROGRESSION BY POSITION

■ ANALYST ■ MANAGER ■ DIRECTOR ■ VICE PRESIDENT ■ C-LEVEL EXECUTIVE





66

I truly felt it was a privilege to attend the MMS program. I made lifelong friends and it helped to accelerate my career.

VICE PRESIDENT CLASS OF 2014

66

Early exposure to various areas of business and the ability to attend MBA level events at a younger age have aided my ability to converse/network with other professionals.

ANALYST CLASS OF 2022



the master of management studies ROI

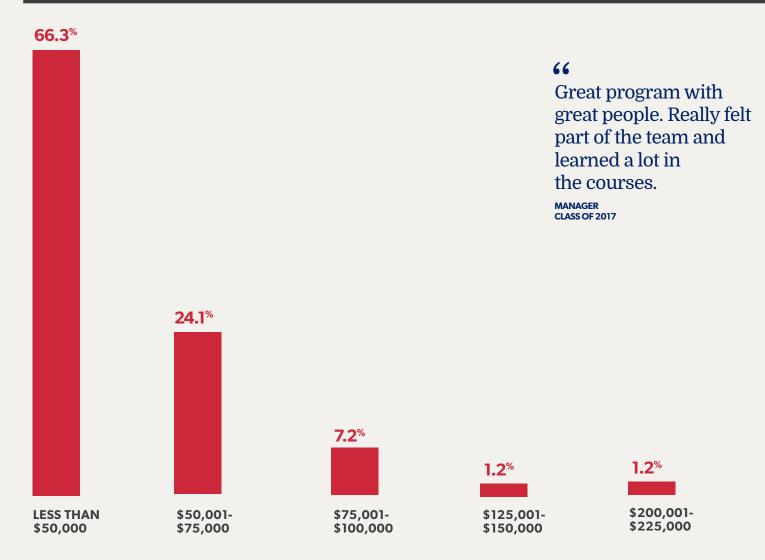
the rewards

Financial compensation has grown significantly for MMS alumni, with an average change in compensation of 85% from their first role immediately after Fuqua to their current job.

Twenty-four percent of alumni are currently making more than \$250,000.

2010-2011 Graduates	\$79,167	\Rightarrow	\$214,167	171%
2012-2013 Graduates	\$81,419	\Rightarrow	\$207,095	154%
2014-2015 Graduates	\$91,876	\Rightarrow	\$177,501	93%
2016-2017 Graduates	\$85,228	\Rightarrow	\$164,016	92%
2018-2019 Graduates	\$85,985	\Rightarrow	\$148,107	72%
2020-2021 Graduates	\$83,824	\Rightarrow	\$99,265	18%
Class of 2022	\$104,167	\Rightarrow	\$113,334	9%

compensation before fuqua

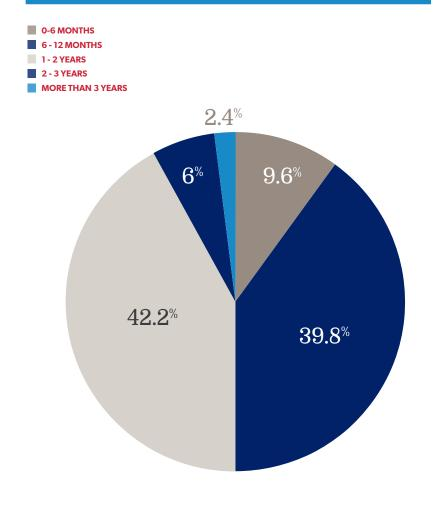


66

People in my class were great, and I still talk to a few of them on a frequent basis. Loved the city. Great events hosted by MMS and Duke, supportive career coaches, really loved my communication class. That one was the most helpful.

MANAGER CLASS OF 2019

pre-fuqua work experience

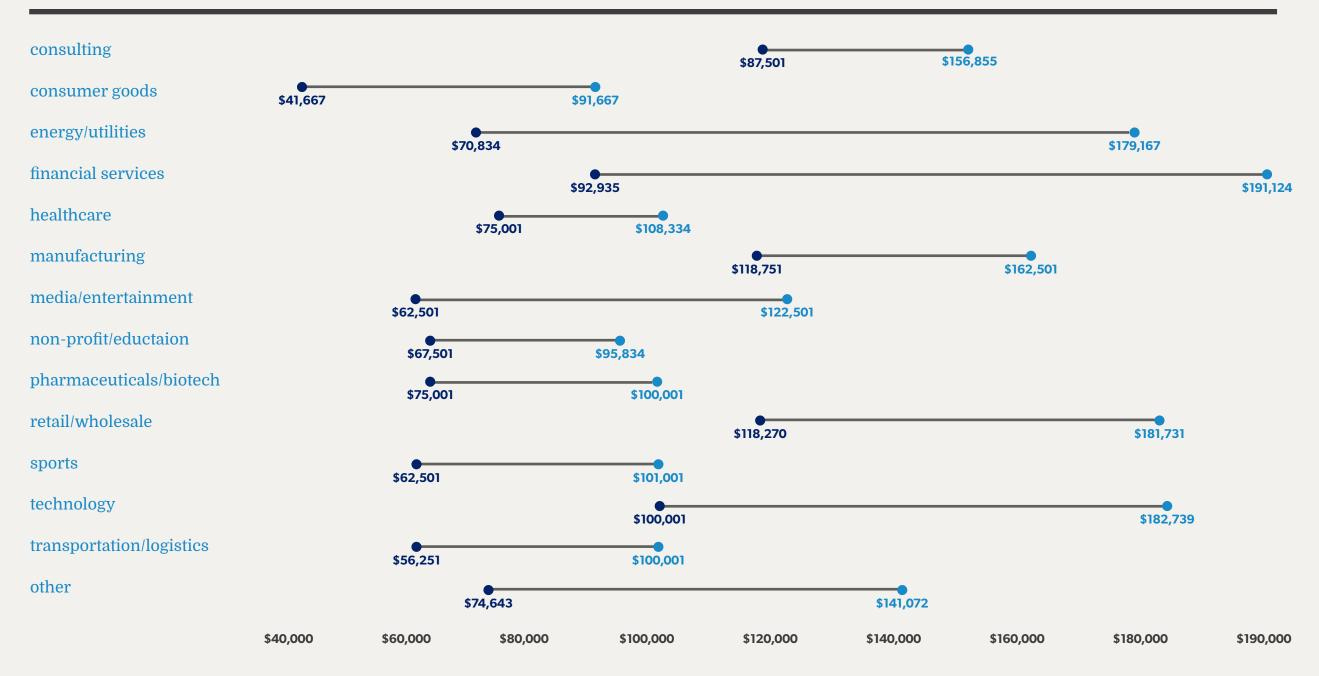


66

I felt it was like a year of professional experience with the safety net of school, so it was great as a transition from undergrad school into the workforce.

MANAGER CLASS OF 2014

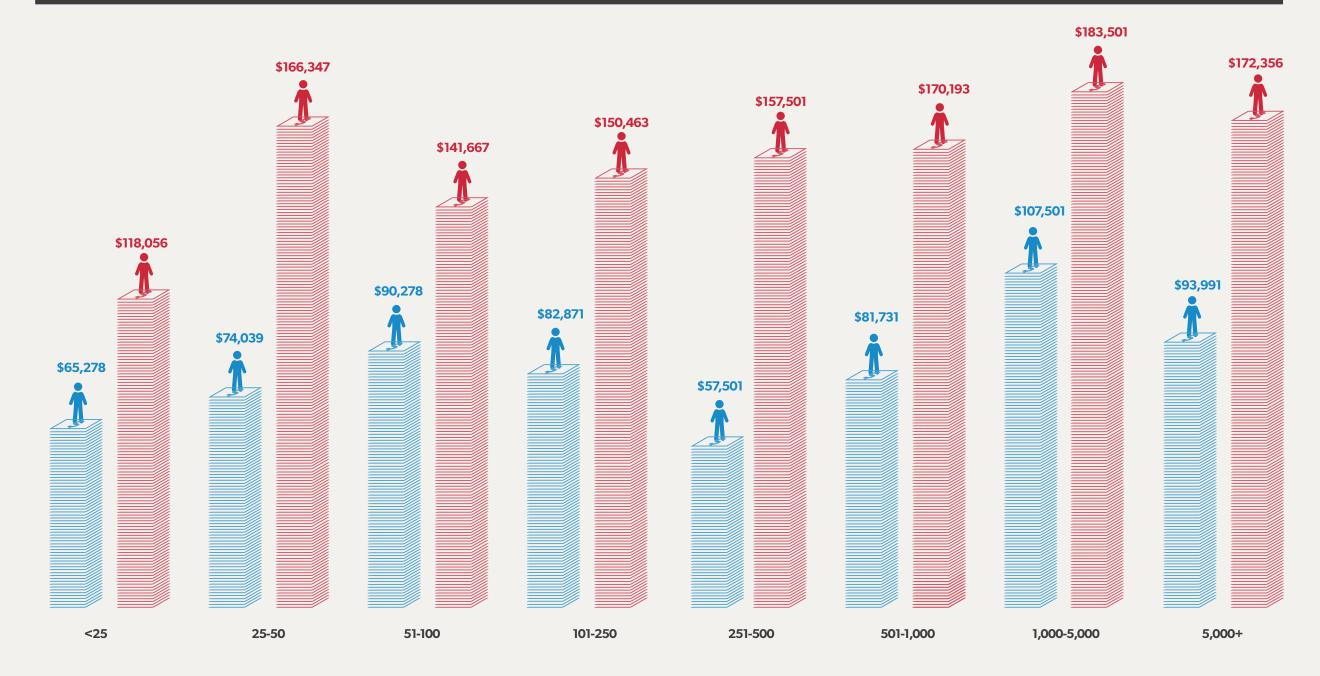
compensation by industry



AVERAGE COMPENSATION IMMEDIATELY AFTER FUQUA

CURRENT COMPENSATION

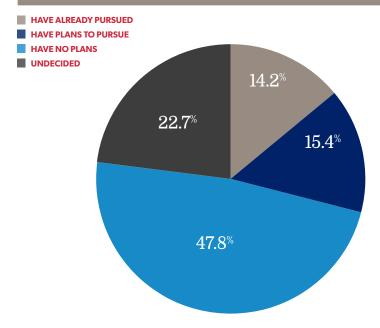
compensation by company size (employees)



AVERAGE COMPENSATION IMMEDIATELY AFTER FUQUA

CURRENT COMPENSATION

where do they go from here?

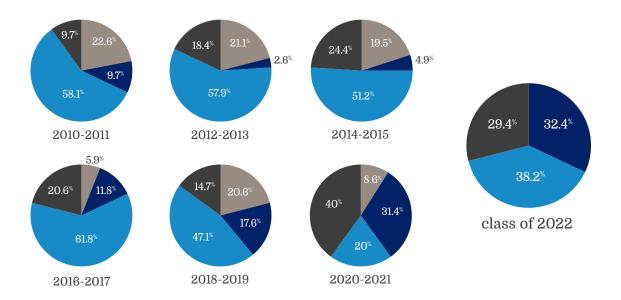


66

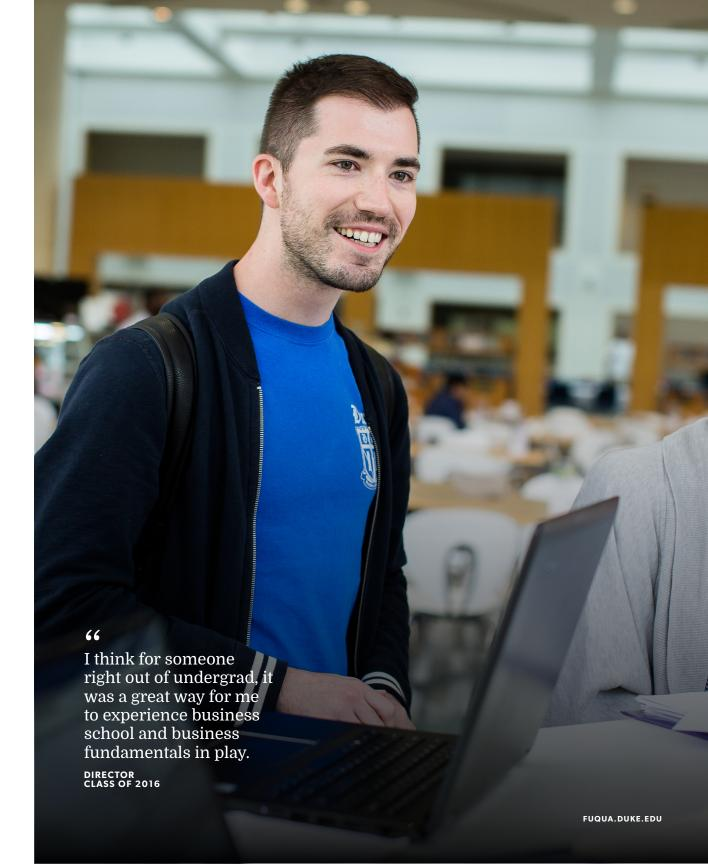
My career path is non-traditional in the sense that it is not in the areas of finance, marketing, or consulting (currently enrolled in a clinical psychology doctoral program and do educational admin work on the side for a stipend); however, the knowledge and experience gained at Fuqua and in the MMS degree have been extraordinarily helpful in understanding management as a broad skill which I have been able to apply in my professional career beyond Fuqua.

ANALYST CLASS OF 2018

Alumni responses when asked if they had pursued or have plans to pursue further graduate education



After completing their MMS: FOB degree, of those who pursued further education or have plans to, the majority of alumni sought an MBA, including Fuqua's Accelerated MBA program, a Data Analytics program, PhD, or a Law degree.





master of management studies: foundations of business